# Installation & Configuration Report

Doc ver: 1.0

Date: 28 August 2012

Prepared by:

Nguoi HS

CLIENT:
ROADS SECTION
DEPARTMENT OF ROADS
PUBLIC WORKS DEPARTMENT
MINISTRY OF DEVELOPMENT BRUNEI

#### **Table of Contents**

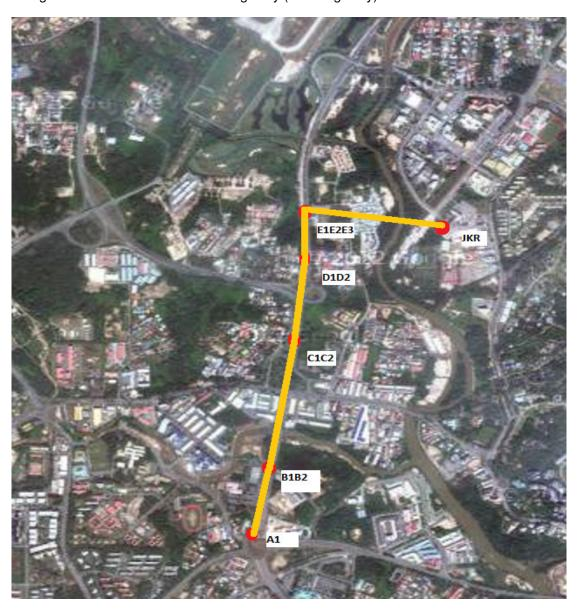
1.	Project Title	3
2.	Location Area	3
3.	Wireless Outdoor AP Installation Photos	4
8.	Install 5 IP Cameras Locations	7
9.	Install Electrical Supply, Junction Box & DC UPS Battery	.12

# 1. Project Title

Supply and Installation of Wireless IP Camers Monitoring System along the Sultan Hassanal Bolkiah Highway to Control Room around  $3.7 \text{KM} \sim 4 \text{KM}$  distance.


## 2. Location Area

Along the Sultan Hassanal Bolkiah Highway (SHB Highway)



# 3. Wireless Outdoor AP Installation Photos

A1 Point





B1B2 Points



<u>BEFORE</u> <u>AFTER</u>



## D1D2 Points

<u>BEFORE</u> <u>AFTER</u>



## E1E2E3 Points



# 8. Install 5 IP Cameras Locations



## IP Camera No 1 & 2 at Wireless Access Point B1B2

Two IP Cameras Photo At B1B2



#### IP Camera Image At B1



## IP Camera Image At B2



## IP Camera No 3 at Wireless Access Point C1C2

One IP Camera Photo At C1C2



### IP Camera Image At C1



## IP Camera No 4 and 5 at Wireless Access Point D1D2

Two IP Cameras Photo At D1D2



## IP Camera Image At D1



## IP Camera Image At D2



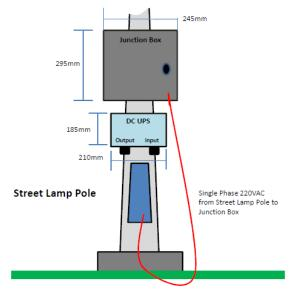
# 9. Install Electrical Supply, Junction Box & DC UPS Battery

#### **Hardware & Wiring Diagrams**

#### **Proposal Wiring Diagram**

Installation of Junction Box and Outdoor DC UPS at Street Lamp





#### **Junction Box**


The electrical junction box consists of circuit breaker for incoming 220~240VAC, one socket for incoming 220~240VAC, 12VDC to 110VAC Inverter, POE Splitter, Power socket extension cables.



#### **IO-Power Street Lamp Outdoor DC UPS Battery**



#### **IO-Power Street Lamp Outdoor DC UPS Battery Installation**



#### Installed input power M12 Female Connector



Input power DC M12 Male & Female into hole





Alignment position Input M12 Male Groove insert locking (please do the waterproof protection)



#### Junction Box, Electrical Supply & DC UPS Battery

#### Installation Photo with IO-Power DC UPS & Junction box

Total four (4) IO-POWER Street Lamp DC UPS were installed and able to provide the power supplies to IP cameras & Wireless outdoor access points during the day time (i.e. 6:30am to 6:30pm) and also supply & recharge when street lamp power supply was turned on during night time (i.e. from 6:30pm to next day 6:30am)

